



Maine and Europe





24,500

Since 2012: +2,600 (+11.9%)

Tii

European companies account for

64% of foreign affiliate jobs

Employment within Maine, 2020

Country	Employment
Netherlands	17,500
Canada	9,600
Switzerland	2,500
United Kingdom	2,400
Germany	1,700

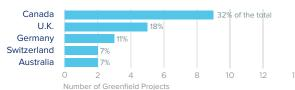
On a country basis, Dutch companies operating in Maine represented 46% of total foreign affiliate employment in Maine, with Dutch multinationals supporting approximately 17,200 more jobs in 2020 than in 2012.

*Netherlands employment data suppressed to avoid disclosure of individual company data. Range of 10,000 - 24,999 employees given.

Jobs directly supported by European investment. Total European-related jobs are likely to be higher, because these figures do not include jobs created by trade flows, indirect employment effects through distributors or suppliers, or via non-equity arrangements such as strategic alliances, joint ventures, or other deals.



Sources of Greenfield Foreign Direct Investment (FDI)





Greenfield Projects (July 2011 - June 2021)

Number of projects does not directly translate to value of projects or jobs added. Greenfield FDI is investment in new assets. Greenfield projects listed on the right hand side are Greenfield projects in the state from all countries.



Maine Goods Exports to Europe, 2021

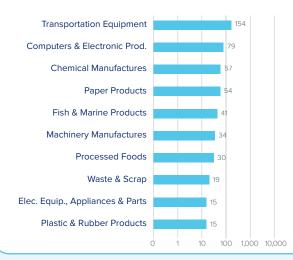
\$0.6 bn

Maine's exports to Europe are relatively diverse, with top products including transportation equipment, electronic products, chemicals and paper products.

Top European Export Markets, 2021

Country	Exports (\$ millions)
Netherlands	84
Germany	78
United Kingdom	77
Italy	49
Belgium	41

Top Ten Exports to Europe, 2021 (\$ millions)



Maine Goods Imports from Europe, 2021

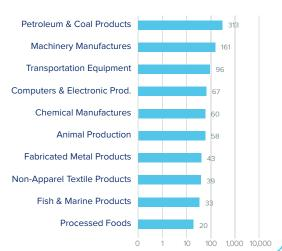
\$1.1 bn

Petroleum & coal products represent 28% of Maine's total imports from Europe, followed by machinery and transportation equipment.

Top European Import Markets, 2021

Country	Imports (\$ millions)
Germany	205
United Kingdom	148
Netherlands	126
Italy	80
Norway	72

Top Ten Imports from Europe, 2021 (\$ millions)



Sources: Bureau of Economic Analysis; U.S. Census Bureau; U.S. Department of Commerce; SelectUSA