

Billion \$ 700

600

400

300

200

Germany and the United States

United States in Germany



Germany in the United States

652,965

902,802

Jobs directly supported by majority-owned affiliates. Estimates for 2021. Total U.S.-related jobs are likely to be higher, because these figures do not include jobs created by trade flows, indirect employment effects through distributors or suppliers, or via non-equity arrangements such as strategic alliances, joint ventures, or other deals.

\$170.2 bn

Foreign Direct Investment (FDI), 2021

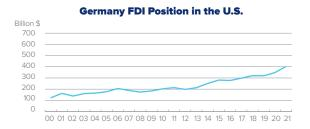


\$403.6 bn

Foreign Direct Investment (FDI), 2021

The investment balance favors the U.S., with Germany's investment in the U.S. more than 2.5 times the size of U.S. investment in Germany. Wholesale trade, finance and insurance, and transportation equipment manufacturing are the largest industries when it comes to German stock of FDI in the U.S. The value added by German affiliates in the United States (\$119 billion) was higher than that of U.S. affiliates operating in Germany (\$80 billion), according to 2021 estimates. The employment picture is relatively balanced, with affiliates of both countries employing a combined workforce of over 1.5 million employees.

U.S. FDI Position in Germany 00 01 02 03 04 05 06 07 08 09 10 11 12 13 14 15 16 17 18 19 20 21



Foreign direct investment position, historic-cost basis, 2000-2021.

\$65.3 bn

U.S. Goods Exports to Germany, 2021

4.5% The U.S. supplied 4.5% of Germany's total imports...

12.3% The U.S. received 8.9% of the total goods Germany exported to the world...

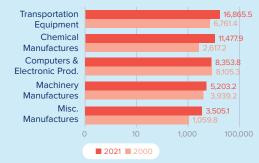
Trade in Goods

\$135.2 bn

U.S. Goods Imports from Germany, 2021

The U.S. received 8.6% of the total goods Germany exported to the world... 19.4% ...but the U.S. share increases to 19.4% when intra-EU trade is excluded from the total.

Top Five U.S. Goods Exports to Germany (\$ millions)



Top State Exporters of Goods to Germany (\$ millions)

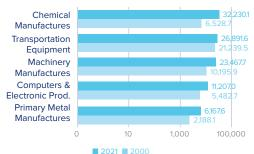
7,598.1California

2 5,887.8 Texas **3 4,587.6** South

Carolina

4 3,758.5 Illinois **5 3,707.4** Alabama

Top Five U.S. Goods Imports from Germany (\$ millions)



Top State Importers of Goods from Germany (\$ millions)

11,892.7 California

9,647.7 Illinois

3 8,648.2 Georgia

8,095.4 Pennsylvania 7,989.1

\$32.0 bn

U.S. Services Exports to Germany, 2021



\$34.7 bn

U.S. Services Imports from Germany, 2021