



Maine and Europe





23,800

Since 2012: +1,900 (+8.7%)

2012 2021



European companies account for

64%

of foreign affiliate jobs

Employment within Maine, 2021

Country	Employment
Netherlands	17,500
Canada	9,300
United Kingdom	2,300
Germany	1,800
Switzerland	1,500

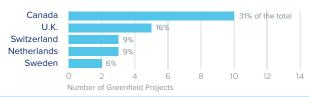
On a country basis, Dutch companies operating in Maine represented 47% of total foreign affiliate employment in Maine, with Dutch multinationals supporting approximately 17,200 more jobs in 2021 than in 2012.

*Netherlands employment data suppressed to avoid disclosure of individual company data. Range of 10,000 - 24,999 employees given.

Jobs directly supported by European investment. Total European-related jobs are likely to be higher, because these figures do not include jobs created by trade flows, indirect employment effects through distributors or suppliers, or via non-equity arrangements such as strategic alliances, joint ventures, or other deals.



Sources of Greenfield Foreign Direct Investment (FDI)





Greenfield Projects (July 2011 - June 2021)

Number of projects does not directly translate to value of projects or jobs added. Greenfield FDI is investment in new assets. Greenfield projects listed on the right hand side are Greenfield projects in the state from all countries.



Maine Goods Exports to Europe, 2022

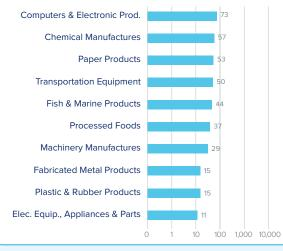
\$0.5 bn

Maine's exports to Europe are relatively diverse, with top products including computer & electronic products, chemicals, paper products, and transportation equipment.

Top European Export Markets, 2022

Country	Exports (\$ millions)
Netherlands	91
Belgium	59
Germany	53
United Kingdom	51
Italy	38

Top Ten Exports to Europe, 2022 (\$ millions)



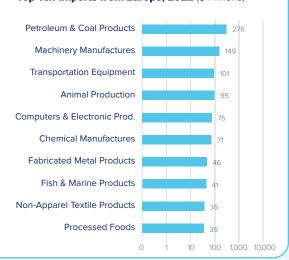
Maine Goods Imports from Europe, 2022

Petroleum & coal products represent 25% of Maine's total imports from Europe, followed by machinery and transportation equipment.

Top European Import Markets, 2022

Country	
Germany	165
Netherlands	139
Faroe Islands	106
France	95
Italy	87

Top Ten Imports from Europe, 2022 (\$ millions)



Sources: Bureau of Economic Analysis; U.S. Census Bureau; U.S. Department of Commerce; SelectUSA.