



Indiana and Europe





117,600

Since 2012: +26,600 (+29.2%)



European companies account for

58% of foreign affiliate jobs

Employment within Indiana, 2020

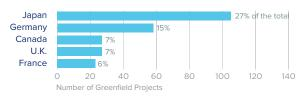
Country	Employment
Japan	55,200
France	30,500
United Kingdom	27,700
Germany	19,100
Canada	16,000

On a country basis, French companies operating in Indiana represented 15% of total foreign affiliate employment in Indiana, with French multinationals supporting approximately 15,700 more jobs in 2020 than in 2012.

Jobs directly supported by European investment. Total European-related jobs are likely to be higher, because these figures do not include jobs created by trade flows, indirect employment effects through distributors or suppliers, or via non-equity arrangements such as strategic alliances, joint ventures, or other deals.



Sources of Greenfield Foreign Direct Investment (FDI)





388 Greenfield Projects (July 2011 - June 2021)

Number of projects does not directly translate to value of projects or jobs added. Greenfield FDI is investment in new assets. Greenfield projects listed on the right hand side are Greenfield projects in the state from all countries.



Indiana Goods Exports to Europe, 2021

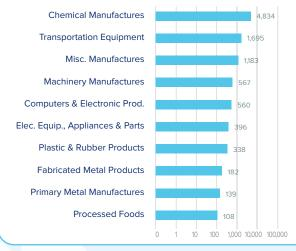
\$10.3 bn

Trade in chemicals represented 47% of total exports.

Top European Export Markets, 2021

Country	Exports (\$ millions)
Germany	2,415
France	1,286
Netherlands	1,263
United Kingdom	1,246
Italy	922

Top Ten Exports to Europe, 2021 (\$ millions)



Indiana Goods Imports from Europe, 2021

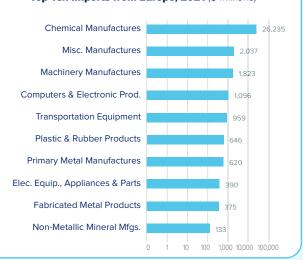
\$36.6 bn

Chemicals were also the state's largest import from Europe, representing 72% of total imports.

Top European Import Markets, 2021

Country	Imports (\$ millions)
Ireland	14,776
Denmark	6,213
Germany	4,341
Switzerland	3,963
France	1,867

Top Ten Imports from Europe, 2021 (\$ millions)



Sources: Bureau of Economic Analysis; U.S. Census Bureau; U.S. Department of Commerce; SelectUSA.