



# **Wyoming and Europe**





5,100

Since 2012: -100 (-1.9%)



European companies account for

**63%** of foreign affiliate jobs

### **Employment within Wyoming, 2021**

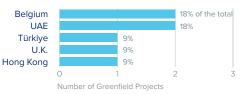
Country	Employment
United Kingdom	2,200
Canada	1,000
France	750
Japan	400
Switzerland	200

On a country basis, U.K. companies operating in Wyoming represented 27% of total foreign affiliate employment in Wyoming, with U.K. multinationals supporting approximately 100 fewer jobs in 2021 than in 2012.

Jobs directly supported by European investment. Total European-related jobs are likely to be higher, because these figures do not include jobs created by trade flows, indirect employment effects through distributors or suppliers, or via non-equity arrangements such as strategic alliances, joint ventures, or other deals.



#### **Sources of Greenfield Foreign Direct Investment (FDI)**





11

Greenfield Projects (July 2013 - June 2023)

Number of projects does not directly translate to value of projects or jobs added. Greenfield FDI is investment in new assets. Greenfield projects listed on the right hand side are Greenfield projects in the state from all countries.



#### Wyoming Goods Exports to Europe, 2022

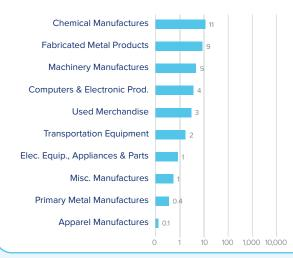
\$35.1 m

Chemicals accounted for 31% of Wyoming's exports to Europe in 2022.

# Top European Export Markets, 2022

Country	Exports (\$ millions)
Germany	7
United Kingdom	5
Belgium	4
Sweden	3
France	3

### **Top Ten Exports to Europe, 2022** (\$ millions)



### **Wyoming Goods Imports from Europe, 2022**

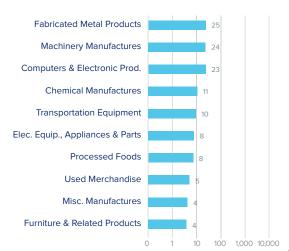
\$144.3 m

Fabricated metal products, machinery, and computers & electronic products were Wyoming's top imports from Europe in 2022.

# Top European Import Markets, 2022

Country	Imports (\$ millions)
Germany	23
Italy	22
Türkiye	19
France	16
Netherlands	12

### Top Ten Imports from Europe, 2022 (\$ millions)



Sources: Bureau of Economic Analysis; U.S. Census Bureau; U.S. Department of Commerce; SelectUSA.