

Vermont and Europe



2012 2021

9.300

Since 2012: +1,100 (+13.4%)

European companies account for

65% of foreign affiliate jobs

Employment within Vermont, 2021

Country	Employment
Netherlands	3,750
Canada	1,700
France	1,700
Germany	800
United Kingdom	750

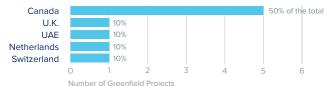
On a country basis, Dutch companies operating in Vermont represented 26% of total foreign affiliate employment in Vermont, with Dutch multinationals supporting approximately 2,950 more jobs in 2021 than in 2012.

*Netherlands and U.K. employment data suppressed to avoid disclosure of individual company data. Range of 2,500 - 4,999 employees given for the Netherlands; 500-999 employees for the U.K.)

Jobs directly supported by European investment. Total European-related jobs are likely to be higher, because these figures do not include jobs created by trade flows, indirect employment effects through distributors or suppliers, or via non-equity arrangements such as strategic alliances, joint ventures, or other deals.



Sources of Greenfield Foreign Direct Investment (FDI)





Greenfield Projects (July 2013 - June 2023)

Number of projects does not directly translate to value of projects or jobs added. Greenfield FDI is investment in new assets. Greenfield projects listed on the right hand side are Greenfield projects in the state from all countries.



Vermont Goods Exports to Europe, 2022

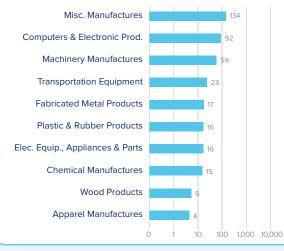
\$409.4 m

Nearly a third of exports consists of miscellaneous manufactures.

Top European Export Markets, 2022

Country	Exports (\$ millions)
Germany	106
Netherlands	73
United Kingdom	70
France	34
Ireland	33

Top Ten Exports to Europe, 2022 (\$ millions)



Vermont Goods Imports from Europe, 2022

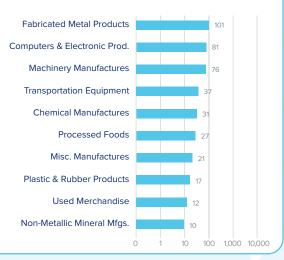
\$497.6 m

Fabricated metal products are the state's top import from Europe, representing roughly 20% of the total goods imported.

Top European Import Markets, 2022

Country	Imports (\$ millions)
Germany	78
France	78
Türkiye	71
United Kingdom	52
Italy	45

Top Ten Imports from Europe, 2022 (\$ millions)



Sources: Bureau of Economic Analysis; U.S. Census Bureau; U.S. Department of Commerce; SelectUSA.