



Missouri and Europe





91,400

Since 2012: +26,900 (+41.7%)

İij

European companies account for

61% of foreign affiliate jobs

Employment within Missouri, 2021

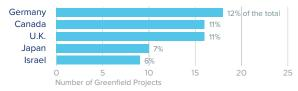
Country	Employment
Canada	23,700
Germany	21,900
United Kingdom	17,600
Japan	16,000
Switzerland	13,400


On a country basis, German companies operating in Missouri represented 15% of total foreign affiliate employment in Missouri, with German multinationals supporting approximately 10,200 more jobs in 2021 than in 2012.

Jobs directly supported by European investment. Total European-related jobs are likely to be higher, because these figures do not include jobs created by trade flows, indirect employment effects through distributors or suppliers, or via non-equity arrangements such as strategic alliances, joint ventures, or other deals.



Sources of Greenfield Foreign Direct Investment (FDI)





Number of projects does not directly translate to value of projects or jobs added. Greenfield FDI is investment in new assets. Greenfield projects listed on the right hand side are Greenfield projects in the state from all countries.



Missouri Goods Exports to Europe, 2022

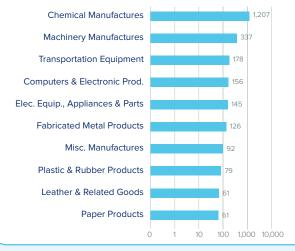
\$2.8 bn

Chemicals accounted for 43% of exports from the state to Europe in 2022.

Top European Export Markets, 2022

Country	Exports (\$ millions)
Germany	678
France	361
Belgium	327
United Kingdom	322
Netherlands	243

Top Ten Exports to Europe, 2022 (\$ millions)



Missouri Goods Imports from Europe, 2022

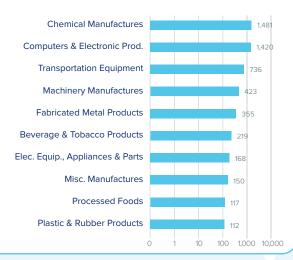
\$5.8 bn

Chemicals and computers & electronic products were the top imported goods from Europe.

Top European Import Markets, 2022

Country	Imports (\$ millions)
Germany	2,674
Italy	442
France	342
Türkiye	323
United Kingdom	275

Top Ten Imports from Europe, 2022 (\$ millions)



Sources: Bureau of Economic Analysis; U.S. Census Bureau; U.S. Department of Commerce; SelectUSA.