



Finland and the United States

United States in Finland



Finland in the United States

22,018

34,884

Jobs directly supported by majority-owned affiliates. Estimates for 2022. Total U.S.-related jobs are likely to be higher, because these figures do not include jobs created by trade flows, indirect employment effects through distributors or suppliers, or via non-equity arrangements such as strategic alliances, joint ventures, or other deals.

\$4.4 bn



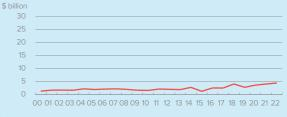
\$9.9 bn

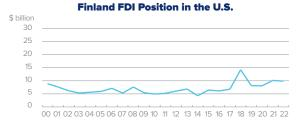
Foreign Direct Investment (FDI), 2022

Foreign Direct Investment (FDI), 2022

The direct investment balance favors the United States, with Finnish investment in the U.S. remaining at around \$10 billion. Total employment by Finnish companies in the U.S. have also risen substantially over the past few years from 23,000 in 2015 to over 34,000 in 2022. Finnish direct investment in the U.S. is heavily concentrated in the wholesale trade and manufacturing industries, representing 21% and 61% of total FDI, respectively. Finnish affiliates in the U.S. added an estimated \$6.1 billion in value in 2022, while U.S. affiliates in Finland added about \$3.8 billion in value. Total sales of Finnish affiliates in the U.S. nearly doubled that of U.S. affiliates in Finland.

U.S. FDI Position in Finland





Foreign direct investment position, historic-cost basis, 2000-2022.

Trade in Goods

\$2.6 bn

U.S. Goods Exports to Finland, 2022

3.2% The U.S. supplied 3.2% of Finland's total imports...

...but the U.S. share 9.3% increases to 9.3% when intra-EU trade is excluded from the total.

The U.S. received 9.5% 9.5% of the total goods Finland exported to the world...

21.7% ...but the U.S. share increases to 21.7% when intra-EU trade is excluded from the total.

Top Five U.S. Goods Exports to Finland (\$millions)



Top State Exporters of Goods to Finland (\$millions)



2 126.2

3 120.9

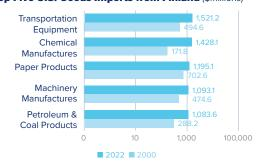
4 115.3 California Pennsylvania Wisconsin

6 113.2 Georgia

Top Five U.S. Goods Imports from Finland (\$millions)

\$8.7 bn

U.S. Goods Imports from Finland, 2022



Top State Importers of Goods from Finland (\$millions)



2 898.0

3 782.1 New Jersey

4 781.4 Illinois

6 663.4 Georgia

\$1.7 bn

U.S. Services Exports to Finland, 2022



\$1.7 bn

U.S. Services Imports from Finland, 2022