



Colorado and Europe





69,000

Since 2012: +19,200 (+38.6%)

iń

European companies account for

56% of foreign affiliate jobs

Employment within Colorado, 2021

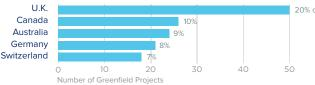
Country	Employment
Canada	21,500
United Kingdom	18,600
Japan	10,000
Germany	9,600
France	9,200

On a country basis, U.K. companies operating in Colorado represented 15% of total foreign affiliate employment in Colorado, with U.K. multinationals supporting approximately 5,900 more jobs in 2021 than in 2012.

Jobs directly supported by European investment. Total European-related jobs are likely to be higher, because these figures do not include jobs created by trade flows, indirect employment effects through distributors or suppliers, or via non-equity arrangements such as strategic alliances, joint ventures, or other deals.



Sources of Greenfield Foreign Direct Investment (FDI)





263Greenfield Projects
(July 2013 - June 2023)

Number of projects does not directly translate to value of projects or jobs added. Greenfield FDI is investment in new assets. Greenfield projects listed on the right hand side are Greenfield projects in the state from all countries.



Colorado Goods Exports to Europe, 2022

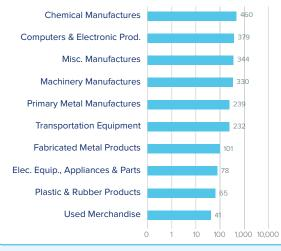
\$2.4 bn

About 19% of the state's exports to Europe consisted of chemicals in 2022.

Top European Export Markets, 2022

Country	Exports (\$ millions)
Switzerland	726
Netherlands	311
Germany	289
United Kingdom	260
France	191

Top Ten Exports to Europe, 2022 (\$ millions)



Colorado Goods Imports from Europe, 2022

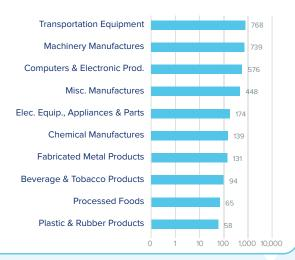
\$3.6 br

Colorado's largest import from Europe was transportation equipment, followed by machinery.

Top European Import Markets, 2022

Country	Imports (\$ millions)
Switzerland	948
Germany	803
Italy	303
United Kingdom	268
France	247

Top Ten Imports from Europe, 2022 (\$ millions)



Sources: Bureau of Economic Analysis; U.S. Census Bureau; U.S. Department of Commerce; SelectUSA.