

Sweden and the United States

United States in Sweden



Sweden in the United States

63,529

212,874

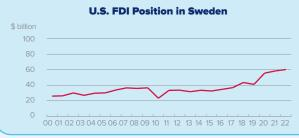
Jobs directly supported by majority-owned affiliates. Estimates for 2022. Total U.S.-related jobs are likely to be higher, because these figures do not include jobs created by trade flows, indirect employment effects through distributors or suppliers, or via non-equity arrangements such as strategic alliances, joint ventures, or other deals.

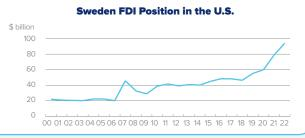


\$94.1 bn

Foreign Direct Investment (FDI), 2022

U.S. FDI in Sweden was relatively flat in 2022. Meanwhile, Sweden's investment stock in the U.S. continued its rise. The value added of Swedish affiliates in the U.S. (\$22 billion) exceeded that of U.S. foreign affiliates in Sweden (\$11 billion). The employment balance is heavily skewed in favor of the United States, with Swedish firms estimated to employ over triple the amount of workers that U.S. firms employ in Sweden. Total sales of Swedish affiliates in the U.S. were more than double that of U.S. affiliates in Sweden, totaling an estimated \$85.6 billion compared to \$42.7 billion, respectively.





Foreign direct investment position, historic-cost basis, 2000-2022

Trade in Goods

\$7.7 bn

U.S. Goods Exports to Sweden, 2022

The U.S. supplied 3.8% of Sweden's total imports..

10.3% ...but the U.S. share increases to 10.3% when intra-EU trade is excluded from the total.

\$17.1 bn

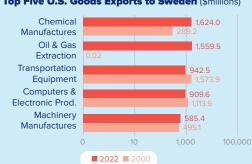
U.S. Goods Imports from Sweden, 2022

20.3%

The U.S. received 9.3% of the total goods Sweden exported to the world...

...but the U.S. share increases to 20.3% when intra-EU trade is excluded from the total.

Top Five U.S. Goods Exports to Sweden (\$millions)



Top State Exporters of Goods to Sweden (\$millions)

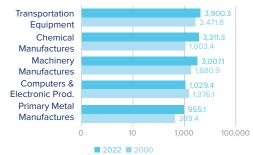
0 1.813.1 685.1 Texas California

3 619.4 North Carolina

361.8 Pennsylvania Michigan

6 267.2

Top Five U.S. Goods Imports from Sweden (\$millions)



Top State Importers of Goods from Sweden (\$millions)

2.219.7 1.288.4 1.050.1 1.014.8 982.4 New Jersev Pennsylvania California Marvland Georgia

\$7.2 bn

U.S. Services Exports to Sweden, 2022



\$3.8 bn

U.S. Services Imports from Sweden, 2022

Sources: Bureau of Economic Analysis; U.S. Commerce Department; International Monetary Fund; Office of Trade and Economic Analysis.